



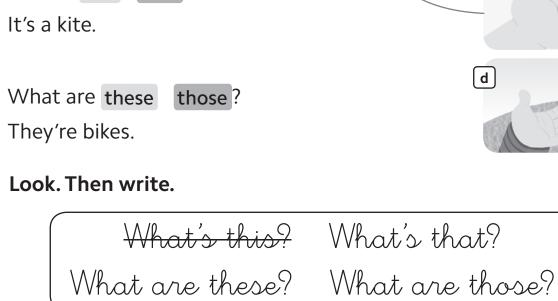


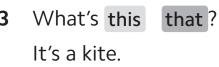


They're bikes.



2





- What are these those? 2
- It's a rubber.

What's (this

Unit 1

1

- They're books.
- 3
- 4

1



а

d



It's a ship.

2

Look. Then match and circle.

that ?

- ? 1 С It's a rubber.
- 3 What's _____ ? It's a kite.
 - What's this? What's that? What are these? What are those?
 - 1 <u>'hat's this?</u> lt's a do



2




- - Look. Then write.

Lessons 1-2

Look. Then match and write.

1

Look and count. Then write.



1 How many kites are there? There is <u>one</u> <u>kite</u>.
2 How many teddy bears are there? There are ______.
3 How many balls are there? There is ______.
4 How many trains are there? There are ______.
5 How many cars are there?


There are ______.





Look and count. Then write.

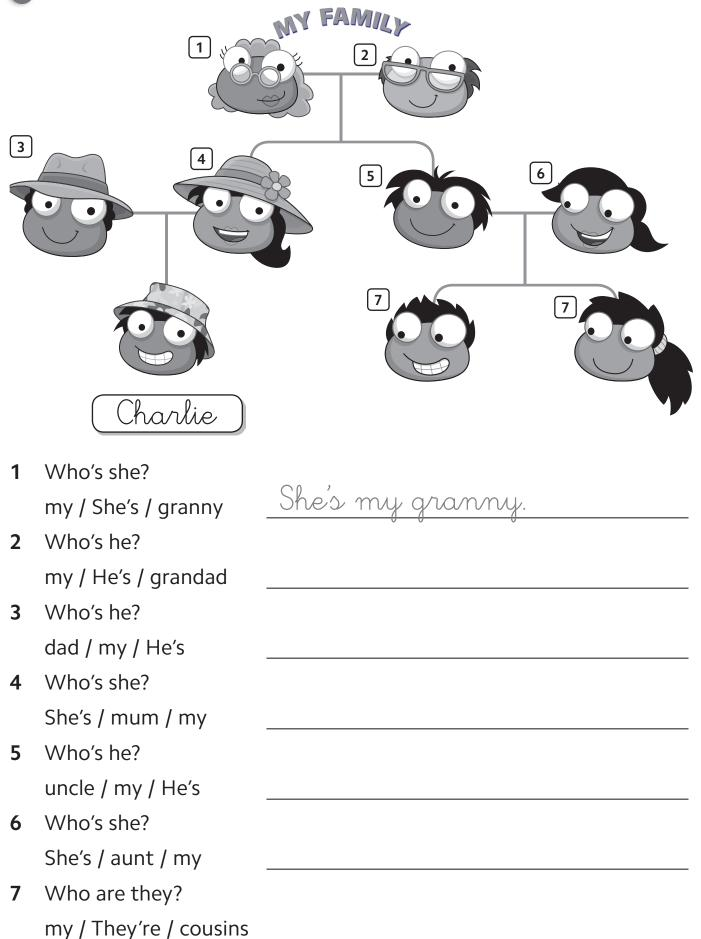




- 1 How many kites are there? There is one kite
- 2 How many teddy bears are there?
- 3 How many balls are there?
- 4 How many trains are there?
- 5 How many cars are there?

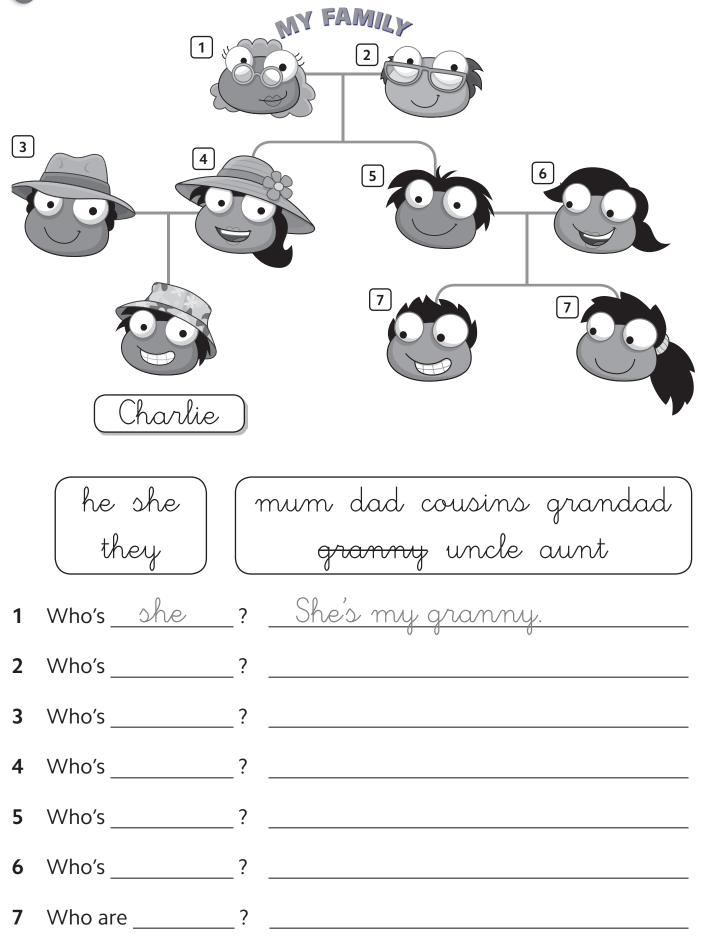


Look and write.





Look and write.





Look and **✓** or **メ**.



X

- 1 My teddy bear is under the box.
- 2 My books are on the table.
- **3** The door is next to the window.
- 4 My car is behind the sofa.
- 5 My ball is on the sofa.
- 6 My teddy bear is under the box.
- 2 Look at the picture again. Then circle and write.
- How many books are there? There is are two books
 How many cars are there? There is are
 How many windows are there? There is are
- 4 How many pencils are there?

are

- There is
- 5 How many balls are there?
 - There is are
- 6 How many sofas are there?

There is are





Look and write.






- My car isn't <u>under</u> the table. 1
- My teddy bear is ______ the box. 2
- My books are the table. 3
- The door is ______ the window. 4
- My box is ______ the armchair. 5
- 2 Look at the picture again. Then write.



- How many books are there? 1 There are two books.
- How many cars are there? 2
- How many windows are there? 3
- How many pencils are there? 4
- How many balls are there? 5


Lessons 1-2








Look, match and write.





2

X

Read and write for you.

Yes, I can. No, I can't.

- Can you do the splits? 1
- Can you throw a ball? 2
- Can you stand on your head? 3
- Can you swim? 4
- 5 Can you climb?


Can you climb?

1

3

Read and tick (✔) or cross (Ⅹ).

Can you do cartwheels?



3

2 Can you throw a ball?

Can you stand on your head?


Unit 4

Lessons 1-2





Look and write.




Poptropica English Islands Level 2 Mixed Ability Booklet • PHOTOCOPIABLE © Pearson Educación, S.A., 2019





Lessons 3-4



Unit 4

1

3

5




- Look and read. Then match and write.
- 1 What's this? It's got four legs. It's got a big body. It's black and white. It's a ______
- 2 What are these? They're orange and brown.

They're small.


They've got wings.

They're _____

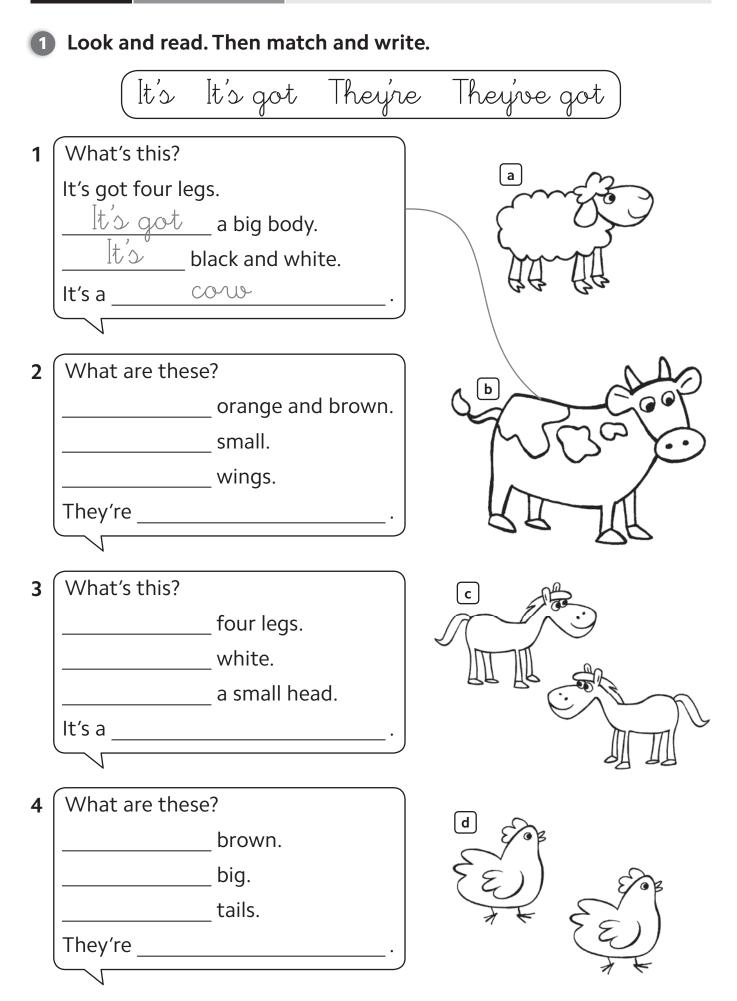
- 3 What's this?
 It's got four legs.
 It's white.
 It's got a small head.
 It's a ______
- 4 What are these? They're brown. They're big. They've got tails. They're _____.



а




Unit 5





Lessons 3-4




1 Look, read and write.	
Yes, it is. No, it isn't. Yes, they are. No, they aren't.	
	Are they cows? Yes, they are. Are they small?
2	Is it a horse?
3	Is it a crow?
	Are they owls? Are they green?
5	Is it a lizard?
	Are they skunks? Are they orange?




Unit 6

Read and tick (🖌).

1 Does she like apples? Yes, she does.




3 Does he like vegetables? Yes, he does.



2 Does he like fish? No, he doesn't.



4 Does she like eggs? Yes, she does.



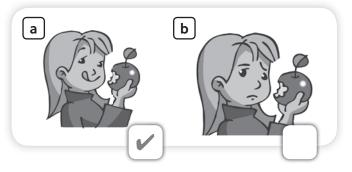
2 Look and write.




Lessons 1-2

Look, tick () and write does or doesn't.


1 Does she like apples? Yes, she <u>does</u>.




3 Does he like vegetables? Yes, he _____.



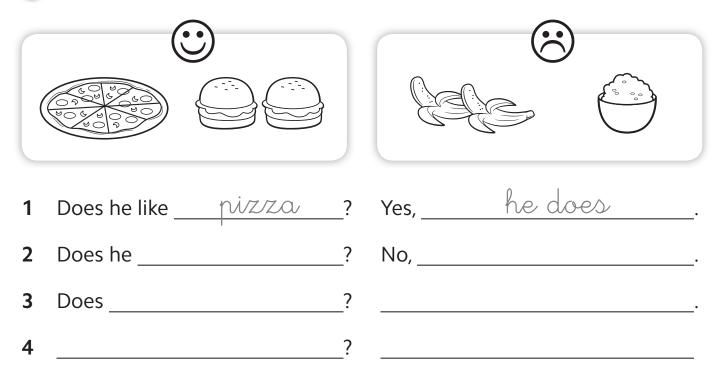
2 Does he like fish? No, he _____.



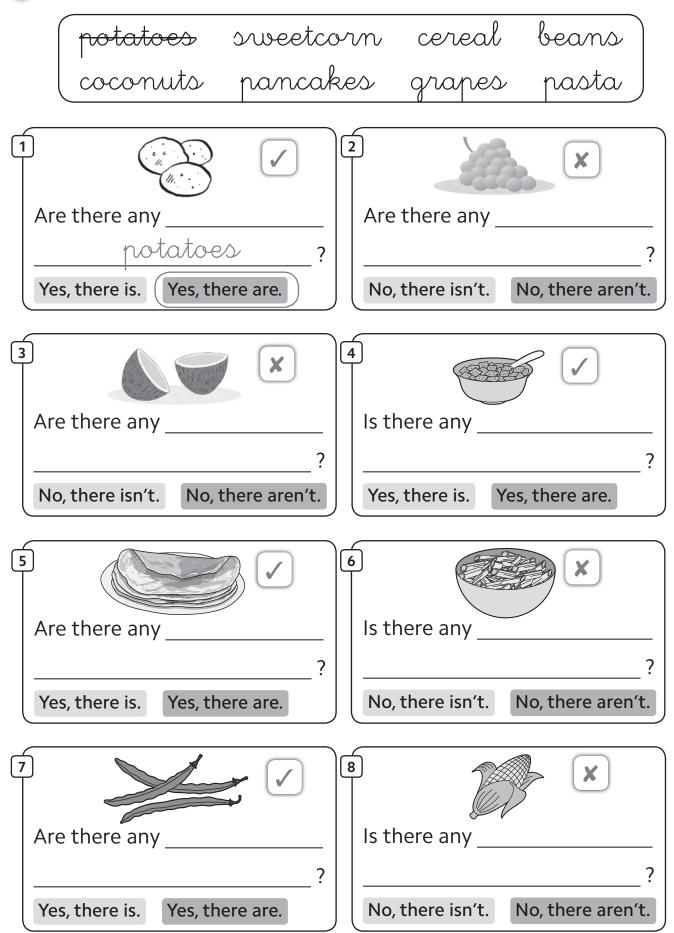
4 Does she like eggs? Yes, she _____.



Look and write.

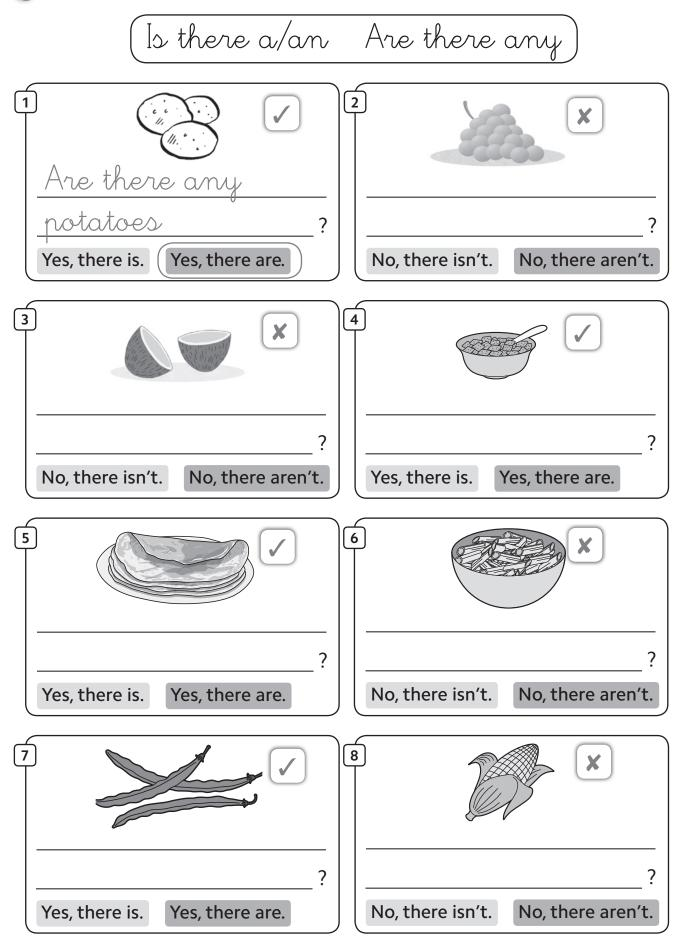






Poptropica English Islands Level 2 Mixed Ability Booklet • PHOTOCOPIABLE © Pearson Educación, S.A., 2019


Look, write and circle.






Unit

Read and colour.




1 I'm wearing a yellow dress.

I'm not wearing a green dress.




3 Are you wearing white shoes? 4

No, I'm not. I'm wearing black shoes.




2 Are you wearing a blue hat?

Yes, I am.




1 I'm wearing yellow trousers.

I'm not wearing green trousers.



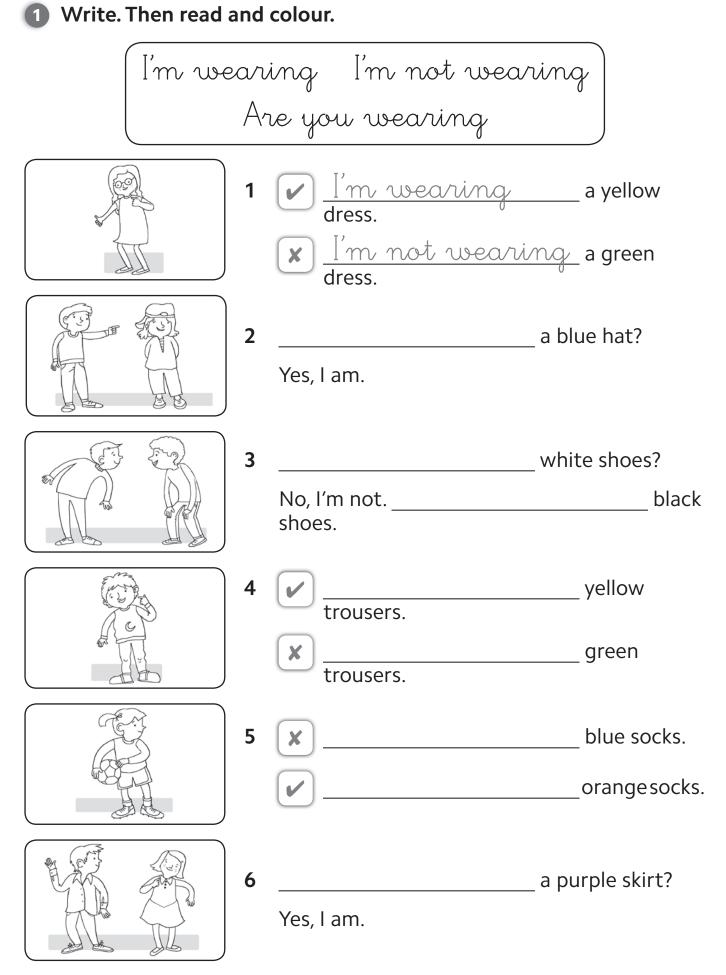
5 I'm not wearing blue socks.

I'm wearing orange socks.



6 Are you wearing a purple skirt?

Yes, I am.





Read and match.

1 What would you like?—



2 What would you like?



3 What would you like?



4 What would you like?






Look and circle.



Would you like a T-shirt?

Yes, I would.





Would you like a jumper? Yes, I would. No, I wouldn't. **b** I'd like boots, please.

а

c I'd like a coat, please.


I'd like pyjamas, please.

d I'd like a hat, please.



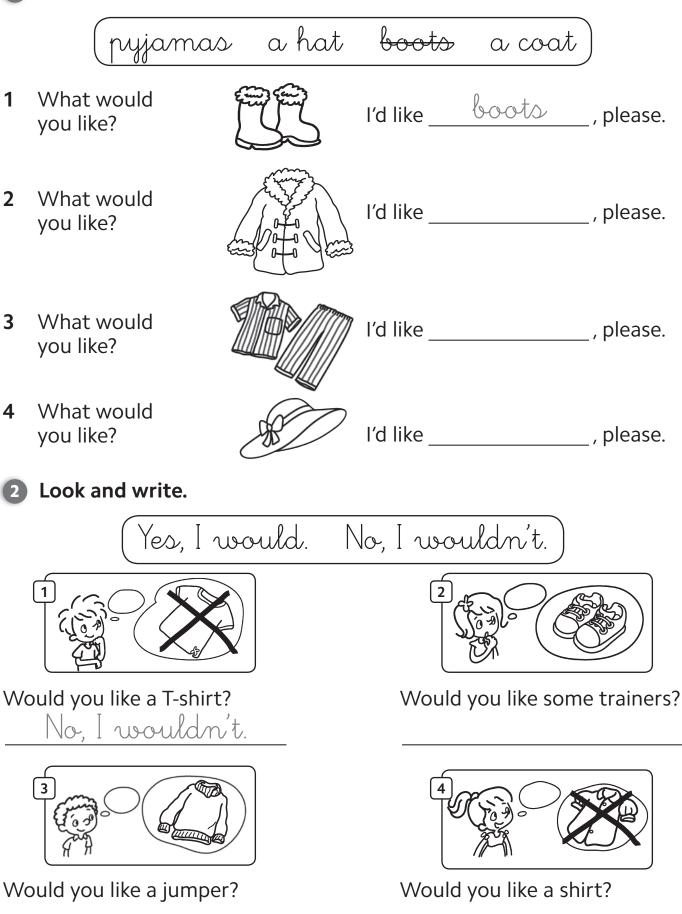
Would you like some trainers?

- Yes, I would.
- No, I wouldn't.



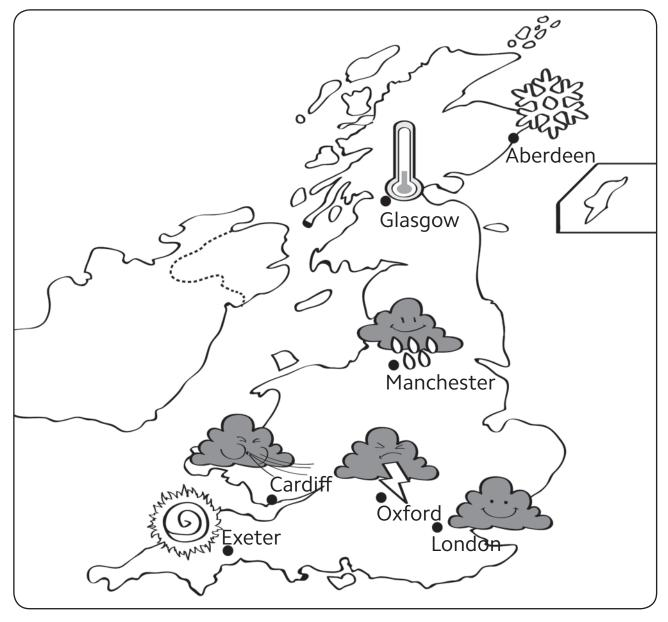


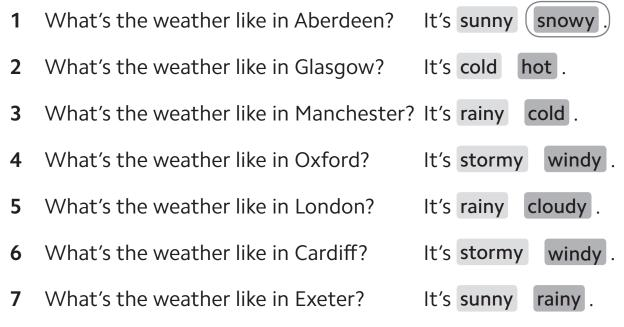
Read and write.



Unit 8 Lessons 1-2

Look, read and circle.



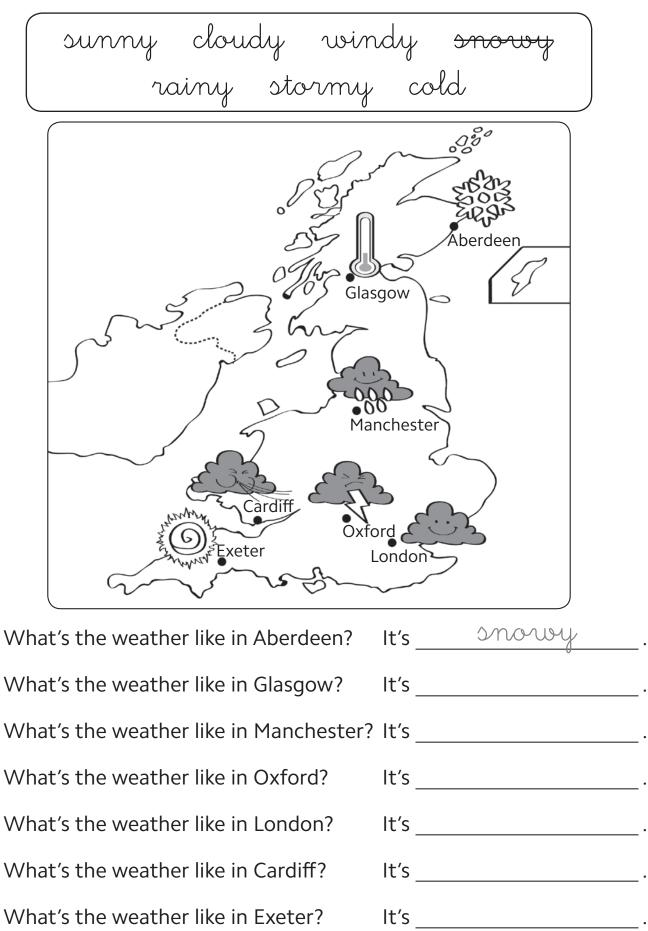



Poptropica English Islands Level 2 Mixed Ability Booklet • PHOTOCOPIABLE © Pearson Educación, S.A., 2019

Unit 8



Look, read and write.







Let's go for a walk.

Let's make a snowman.



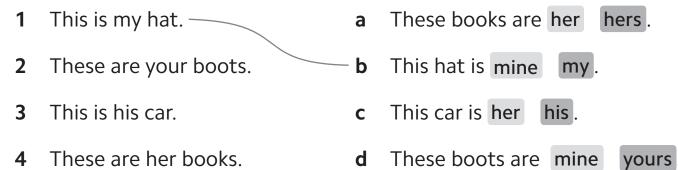
Let's read a book.

Let's go to the beach.

Let's take a photo.

Let's watch TV.






2

3

Unit 8



Answer Key

Unit 1 Lessons 1-2 Support

- 1 2 these, a 3 that, b 4 those, d
- 2 2 What are these? 3 What are those? 4 What's that?

Unit 1 Lessons 1-2 Challenge

- 1 2 these, a 3 that, b 4 those, d
- 2 2 What are these? They're kites. 3 What are those? They're bikes. 4 What's that? It's a ship.

Unit 1 Lessons 3-4 Support

1 2 twelve teddy bears 3 one ball 4 sixteen trains 5 thirty cars

Unit 1 Lessons 3-4 Challenge

1 2 There are twelve teddy bears. 3 There is one ball. 4 There are sixteen trains.5 There are thirty cars.

Unit 2 Lessons 1-2 Support

1 2 He's my grandad. 3 He's my dad. 4 She's my mum. 5 He's my uncle. 6 She's my aunt.
7 They're my cousins.

Unit 2 Lessons 1-2 Challenge

2 Who's he? He's my grandad. 3 Who's he? He's my dad. 4 Who's she? She's my mum.
5 Who's he? He's my uncle. 6 Who's she? She's my aunt. 7 Who are they? They're my cousins.

Unit 2 Lessons 3-4 Support

- 1 2 **v** 3 **v** 4 **x** 5 **x** 6 **x**
- 2 2 is; one car 3 are; two windows 4 are; five pencils 5 is; one ball 6 is; one sofa

Unit 2 Lessons 3-4 Challenge


- 1 2 in 3 on 4 next to 5 behind
- 2 2 There is one car. 3 There are two windows. 4 There are five pencils. 5 There is one ball.

Unit 3 Lessons 1-2 Support & Challenge

1 2 He can stamp his feet. 3 She can clap her hands. 4 He can touch his toes.5 I can shake my body. 6 She can wave her arms.

Unit 3 Lessons 3-4 Support

1



2 Students' own answers.

Unit 3 Lessons 3-4 Challenge

- 1 No, he can't.
 2 Yes, she can. No, he can't.
 3 No, she can't. Yes, he can.
 4 Yes, she can. No, he can't.
 5 No, she can't. Yes, he can.
- 2 Students' own answers.

Unit 4 Lessons 1-2 Support

2 He's got a small mouth.
 3 She's got a small nose.
 4 He hasn't got a small nose.
 5 He's got a big nose.
 6 She's got small eyes.
 7 He's got black hair.
 8 She's got a small mouth.
 9 She's got small ears.

Unit 4 Lessons 1-2 Challenge

2 He's got big eyes. He's got a small mouth.
 3 She's got small eyes. She hasn't got long hair.
 4 He hasn't got a small nose. He's got short hair.
 5 He's got small ears. He's got a big nose.
 6 She's got small eyes. She hasn't got short hair.

Unit 4 Lessons 3-4 Support

1 2 messy, Her, messy 3 short, My, short 4 curly, His, curly 5 dark, His, dark 6 neat, Her, neat

Unit 4 Lessons 3-4 Challenge

2 messy hair; Her hair is messy. 3 short hair; My hair is short. 4 curly hair; His hair is curly.
5 dark hair; His hair is dark. 6 neat hair; Her hair is neat.

Unit 5 Lessons 1-2 Support

1 2 hens 3 sheep 4 horses

Unit 5 Lessons 1-2 Challenge

1 2 They're; They're; They've got; hens 3 It's got; It's; It's got; sheep 4 They're; They're; They've got; horses

Unit 5 Lessons 3-4 Support & Challenge

1 No, they aren't.
 2 No, it isn't. No, it isn't.
 3 Yes, it is. Yes, it is.
 4 No, they aren't. No, they aren't.
 5 No, it isn't. Yes, it is.
 6 Yes, they are. No, they aren't.

Unit 6 Lessons 1-2 Support

- 1 2 b 3 b 4 a
- 2 2 he doesn't 3 No, he doesn't. 4 Yes, he does.

Unit 6 Lessons 1-2 Challenge

- 1 2 doesn't; b 3 does; b 4 does; a
- 2 like bananas/rice? he doesn't 3/4 Does he like bananas/rice? No, he doesn't.
 3/4 Does he like burgers? Yes, he does.

Unit 6 Lessons 3-4 Support

2 grapes; No, there aren't.
 3 coconuts; No, there aren't.
 4 cereal; Yes, there is.
 5 pancakes; Yes, there are.
 6 pasta; No, there isn't.
 7 beans; Yes, there are.
 8 sweetcorn; No, there isn't.

Unit 6 Lessons 3-4 Challenge

2 Are there any grapes? No, there aren't. 3 Are there any coconuts? No, there aren't.
 4 Is there any cereal? Yes, there is. 5 Are there any pancakes? Yes, there are.
 6 Is there any pasta? No, there isn't. 7 Are there any beans? Yes, there are.
 8 Is there any sweetcorn? No, there isn't.

Unit 7 Lessons 1-2 Support

Students' colour in: 1 yellow dress 2 blue hat 3 black shoes 4 yellow trousers
 5 orange socks 6 purple skirt

Unit 7 Lessons 1-2 Challenge

1 2 Are you wearing 3 Are you wearing; I'm wearing 4 I'm wearing; I'm not wearing
5 I'm not wearing; I'm wearing 6 Are you wearing

Students' colour in: 1 yellow dress 2 blue hat 3 black shoes 4 yellow trousers 5 orange socks 6 purple skirt

Unit 7 Lessons 3-4 Support

- **1 2** c **3** a **4** d
- 2 2 Yes, I would. 3 Yes, I would. 4 No, I wouldn't.

Unit 7 Lessons 3-4 Challenge

- 1 2 a coat 3 pyjamas 4 a hat
- 2 2 Yes, I would. 3 Yes, I would. 4 No, I wouldn't.

Unit 8 Lessons 1-2 Support & Challenge

1 2 cold 3 rainy 4 stormy 5 cloudy 6 windy 7 sunny

Unit 8 Lessons 3-4 Support

- 1 2 Let's read a book. 3 Let's make a snowman. 4 Let's take a photo.
- **2** 2 d; yours 3 c; his 4 a; hers

Unit 8 Lessons 3-4 Challenge

- 1 2 Let's read a book. 3 Let's make a snowman. 4 Let's take a photo.
- **2** 2 d; yours **3** c; his **4** a; hers

Pearson Educación, S.A. Ribera del Loira 16-18 28042 Madrid Spain

© Pearson Educación, S.A. 2019

All rights reserved. This work is protected by copyright laws and is the intellectual property of Pearson Educación, S.A. Legitimate users are allowed to make photocopies of this work for use as classroom material only. Any other use, especially for commercial purposes, is strictly prohibited.

First published 2019

EAN: 8435085123047

Set in Camphor 17/21pt

Acknowledgements: The publisher would like to thank Sue Parminter and Jill Leighton for their contribution in the development of this material.

Illustrators: Rosanna Crespo, Dani Cruz, José Rubio, Chan Sui Fai, Adam Clay, Moreno Chiacchiera (Beehive Illustration), Tom Heard (The Bright Agency), Andrew Hennessey, Marek Jagucki, Sue King (Plum Pudding Illustration), Stephanine Lau, Katie McDee, Bill McGuire (Shannon Associates), Jackie Stafford, Olimpia Wong and Yam Wai Lun

All other images © Pearson Education

Every effort has been made to trace the copyright holders and we apologize in advance for any unintentional omissions. We would be pleased to insert the appropriate acknowledgement in any subsequent edition of this publication.

